# KENNEDY JUNIOR HIGH SCHOOL

• 2929 GREEN TRAILS DRILISLE II 60532 6262 🕿 (630) 420-3220

Grades: 6-8 District: NAPERVILLE CUSD 203

9%

1%

9%

0%

Low Income

Homeless

**English Learners** 

With Disabilities

Principal: Mr.Brian Valek Superintendent: Mr.Daniel Bridges



26

average class

size

90%

teacher

retention

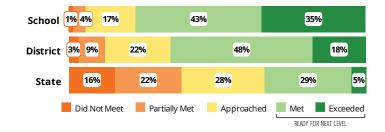
990

students

State Avg.

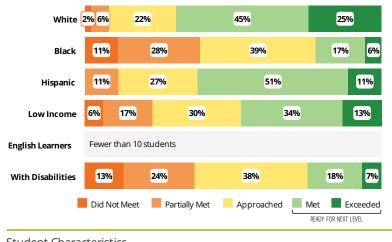


All Illinois students in grades 3-8 take the PARCC assessment each year. High school students take the SAT in Math and English Language Arts.



# Success by Student Group

This display shows PARCC performance levels for each student group. No data is shown for groups with fewer than 10 students.



## Student Characteristics

White	56%
Black	1%
Hispanic	5%
Asian	32%
American Indian	0%
Two or More Races	5%
Pacific Islander	0%

## School Environment



**Effective Leaders** Less

Do principals and teachers implement a shared vision for success?

**Collaborative Teachers** Average

Do teachers collaborate to promote professional growth?

**Ambitious Instruction** More

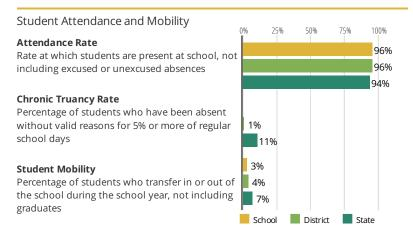
Are the classes challenging and engaging?

**Supportive Environment** 

Is the school safe, demanding, and supportive?

**Involved Families** More

Does the entire staff build strong external relationships?



# KENNEDY JUNIOR HIGH SCHOOL

# School Highlights

#### **Academic Courses**

8th Grade Algebra, Art, Band, Choir, French I, Gifted and Talented Programs, Home Economics/Family and Consumer Science, Orchestra, Project Lead The Way, Spanish I, Summer School

# **Career Development Courses and Programs**

# Physical Education, Heath and Wellness

Health Education Courses

## **Athletics**

Boy's Basketball, Boy's Cross Country, Boy's Football, Boy's Track & Field, Boy's Wrestling, Girl's Basketball, Girl's Cross Country, Girl's Track & Field, Girl's Volleyball, Intramural Sports

# Other Programs and Activities

Art Club, Bluegrass Strings, Career Education Events, Chess Club, Chorus, Concert Band, Family Nights, Forensics/Speech Teams, Future Problem Solvers, GEMS, Jazz Band, Literary Magazine, Math Counts, Musical, Newspaper, Orchestra, Parent Associations, Science Olympiad, Shakespeare in the Courtyard, Yearbook Club

#### School Personnel Resources

Librarian/Media Specialist, Paraprofessional, School Guidance Counselor, School Psychologist, School Social Worker, Special Education Teacher, Speech Language Pathologist-non teaching

# School Awards Facilities

## FOR MORE INFORMATION

Visit <u>IllinoisReportCard.com</u> to see additional details about each item of information for this school. There you will find charts spanning multiple years, detailed explanations, resources, more of the school's programs and activities, and powerful tools that let you dig deeper into data.

Most of this data has been collected by ISBE from school districts through data systems. Some information, such as the School Highlights, is entered directly by principals and can be updated throughout the year.

## District Finance

**Instructional Spending per Pupil** includes only the activities directly dealing with the teaching of students or the interaction between teachers and students.



**Operational Spending per Pupil** includes all costs for overall operations in this school's district, including Instructional Spending, but excluding summer school, adult education, capital expenditures, and long-term debt payments.

	2014	2015	2016	\$15.5k —	
District	\$14,175	\$14,545	\$14,659	\$14.5k —	•—•—•
State	\$12,521	\$12,821	\$12,973	\$13.5k — \$12.5k —	•—•—•

### **Educator Measures**

This school has had **1 principal(s)** over the past 6 years. In the last three years, an average of **90% of teachers** return to this school each year.