

Ellsworth Elem School

• 145 N Sleight St Naperville, IL 60540 🖀 (630) 420-6338



71%

3%

7%

11%

0%

8%

0% 15%

9%

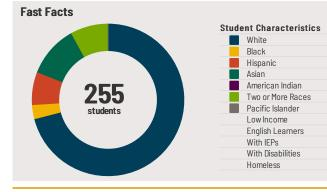
12%

0%

0100 007

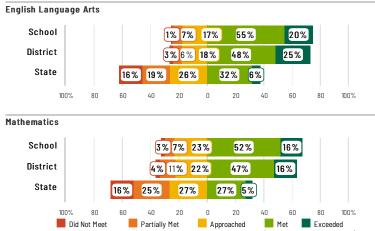
Principal: Ms.Cheryl DeGan Superintendent: Mr.Daniel Bridges

For more information, visit IllinoisReportCard.com



Academic Success

All Illinois students in grades 3-8 take the IAR assessment each year. High school students take the SAT in English Language Arts and Math.

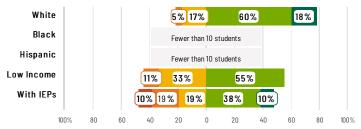


READY FOR NEXT LEVEL

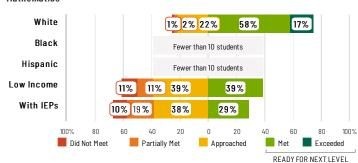
Success by Student Group

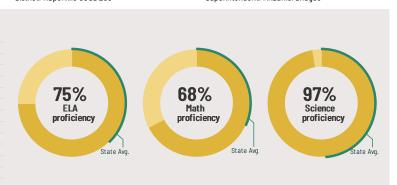
This display shows IAR ELA & Math performance levels for each student group. No data is shown for groups with fewer than 10 students.

English Language Arts




Mathematics





School Environment



More Effective Leaders

Do principals and teachers implement a shared vision for success?

More Collaborative Teachers

Do teachers collaborate to promote professional growth?

More Ambitious Instruction

Are classes challenging and engaging?

More Supportive Environment

Is the school safe, demanding, and supportive?

More Involved Families

Does the entire staff build strong external relationships?

Student Attendance and Mobility

Attendance Rate

Rate at which students are present at school, not including excused or unexcused absences

Chronic Absenteeism

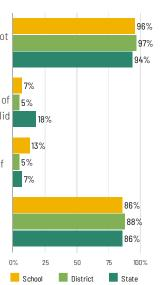
Percentage of students who miss 10% or more of school days per year either with or without a valid excuse

Student Mobility

Percentage of students who transfer in or out of the school during the school year, not including graduates

Teacher Retention

Percentage of full time teachers who return to the same school year to year





Ellsworth Elem School

School Highlights

Academic Courses

Bilingual Programs/Courses, Bilingual Support, Gifted and Talented Programs, Peer Mentors, Summer School, Supplemental Educational Services (SES) Tutoring, Title 1 Programs

Physical Education, Heath and Wellness

Career Development Courses and Programs

Athletics

Boy's Track & Field, Girl's Track & Field, Running Club

Other Programs and Activities

After School Care, Art Club, DARE program, Family Nights, Homework Club, Jump Start, Lego's Club, Music Club, Neighborhood Association Partnership, Parent Associations, Reading Clubs, Student Council/Government, Tutoring Program

School Awards

A Day Made Better Award

School Personnel Resources

English as a Second Language Teacher, Librarian/Media Specialist, Paraprofessional, Reading Specialist, School Psychologist, School Social Worker, Special Education Teacher, Speech Language Pathologist-non teaching

Facilities

School-Level Finance

The Every Student Succeeds Act requires LEAs to report school-level expenditure data, beginning with School Year 18-19 data. LEAs are required to report actual personnel and non-personnel expenditures of both site-specific and district centralized expenditures. Expenditures are shown at the site level and must be disaggregated by source of funds (federal vs. state/local). These data are self-reported and may differ from AFR data.



Educator Measures

This school has had **2 principal(s)** over the past 6 years. In the last three years, an average of **86% of teachers** return to this school each year.

FOR MORE INFORMATION

Visit <u>IllinoisReportCard.com</u> to see additional details about each item of information for this school. There you will find charts spanning multiple years, detailed explanations, resources, more of the school's programs and activities, and powerful tools that let you dig deeper into data.

Most of this data has been collected by ISBE from school districts through data systems. Some information, such as the School Highlights, is entered directly by principals and can be updated throughout the year.